



The more you live, the more you imagine...

Where endless views of blue will take you.
Where casual walks down the shore will lead.
What embracing a true seaside lifestyle will bring.

So smile, breathe it all in, and enjoy.

Because there's so much more to life when you...

# LIVE ON THE HORIZON

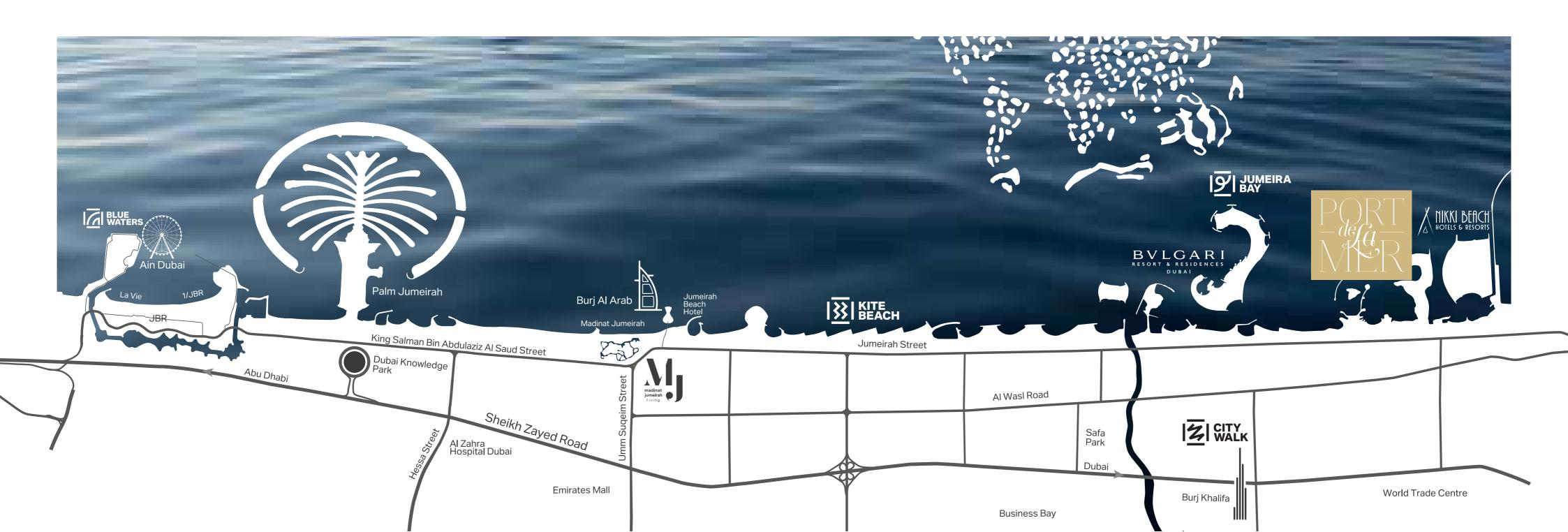
Settling down in Port de La Mer will change more than just where you live. It will change how you live. The glimmering sea, pristine beach, a buzzing marina within a picturesque community are more than enough to inspire you to get up every morning and ask yourself—what lies on the horizon today?





### **MERAAS**

Our sophisticated design aims to connect diverse personalities who have a vast variety of preferences, at some of Dubai's most sought-after addresses. From luxurious waterfront properties to contemporary family-friendly communities, our residences at iconic locations such as City Walk, Bluewaters, Jumeira Bay, Pearl Jumeira, and La Mer stimulate a creative and cutting-edge culture. Meraas' continuing investment in innovation is ensuring a better, more prosperous future for generations to come.



# LA MER

Set within the prestigious Jumeirah 1 district, La Mer is an inspirational beachfront destination. With fresh contemporary design, it boasts premium dining, shopping, entertainment, leisure and hospitality experiences along 2.5 kilometres of pristine beaches.

The residential communities here benefit from excellent connectivity to the city's most popular attractions, and easy accessibility to Dubai's international airports.



### CONNECTIVITY

Port de La Mer is easily accessible from all major road links. Located within La Mer and only minutes away from City Walk, this seaside destination has everything one could desire within close vicinity. Dubai International Airport is only a short drive away, and for those who enjoy the glitz and glamour of the city, shopping, leisure and dining experiences are also at your doorstep.



5 minutes to La Mer



15 minutes

to Dubai International Airport



10 minutes to Downtown Dubai



45 minutes

to Al Maktoum International Airport




10 minutes to City Walk



# PORT DE LA MER

Inspired by the charm of the Mediterranean, Port de La Mer offers panoramic views of the open water and Dubai skyline. The residences blend vintage architecture and contemporary interior design while being surrounded by coastal waters, offering a vibrant yet laid-back seaside life.



### **AMENITIES**

Port de La Mer boasts premium amenities in stunning settings. Its bridges connect the different spaces together, from bustling piazzas to its inviting open spaces, all of which surround its central podium. Restaurants, hotels, and retail outlets along the waterfront further infuse energy and vitality into life at Port de La Mer. Visitors and residents here can indulge in:



190+ Berth Marina and Yacht Club



5-Star Hospitality Experiences



Magnificent Swimming Pools



Seaside and Marina Promenades



Private Landscaped Terraces



Cafés and Restaurants



Beach Access



Private Facilities and Amenities






# LA SIRÈNE

Live on the edge of Dubai's pristine coastline, embrace a Mediterranean-inspired seaside lifestyle and discover there's so much more to life when you keep looking towards the horizon.

The latest addition to Port de La Mer, La Sirène, comprises an exclusive selection of 1, 2 and 3-bedroom apartments, offering views unlike any other. Savour open seas, beaches, boardwalks, cafés—the more you discover, the more you can imagine and appreciate the endless possibilities of living in La Sirène at Port de La Mer.



CHARMING WALKWAYS
CONNECTING
THE COMMUNITY




PREMIUM AMENITIES
IN STUNNING SETTINGS
BY THE SEA





#### A ONE-OF-A-KIND ISLAND RETREAT WITHIN THE CITY






WATERFRONT DINING EXPERIENCES AT YOUR DOORSTEP



MAJESTIC FINISHES WITH ATTENTION TO DETAIL




ACTIVE LIFESTYLE IN A SPECTACULAR SEASIDE SETTING

### **MASTER PLAN**

#### **LEGEND**

- C LA CÔTE
- R LA RIVE
- LE PONT
- V LA VOILE
- S LA SIRÈNE
- H HOTELS
- ▲ LA MER & PDLM ENTRIES
- ▲ BEACH ACCESS
- **1** BEACH
- 2 MARINA
- 3 YACHT CLUB

- 4 SUR LA MER
- 5 LAGUNA WATER PARK
- 6 LA MER BEACH
- 7 RESTAURANTS & RETAIL
- 8 DUBAI MARINE RESORT
- 9 PALM STRIP MALL
- **10** JUMEIRAH MOSQUE
- 11 JUMEIRAH CENTRE
- 12 THE VILLAGE MALL
- 13 JUMEIRAH PLAZA
- **14** CENTURY PLAZA



# FLOOR PLANS

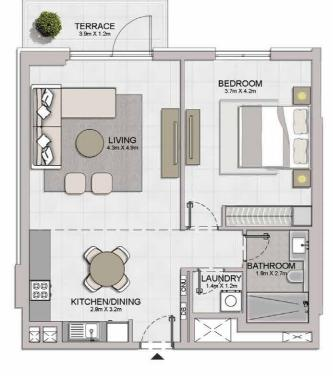
**BUILDING 4** 

PORT DE LA MER LA SIRÈNE 2

1 BEDROOM BUILDING 4 APARTMENT TYPE 1A

DING 4 - LEVEL







UNIT NO.	100	SUITE AREA		BALCONY AREA		TOTAL AREA	
	SQM	SQFT	SQM	SQFT	SQM	SQFT	
104	67.83	730.12	6.38	68.67	74.21	798.79	

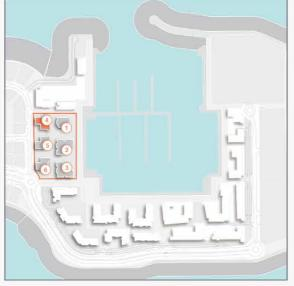
02 01

LEVEL 2

1 BEDROOM APARTMENT TYPE 1 - LEVEL 2, 3, 4, 5, 6







		JITE REA		CONY REA	8/35	TAL REA
	SQM	SQFT	SQM	SQFT	SQM	SQFT
404	67.83	730.12	6.38	68.67	74.21	798.79

UNIT NO.

204 304

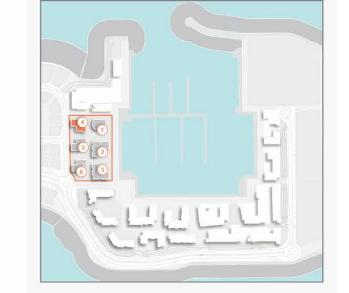
503 603

Disclaimer: Plans, details and unit orientation included are indicative only and are subject to change by the developer/seller at its sole discretion without notice and/or liability. All images, including features, finishes, furnishings, view and scale are illustrative only. Final areas, orientation, dimensions, layout and materials may differ from those stated.

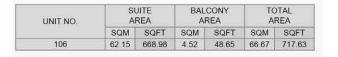
#### PORT DE LA MER LA SIRÈNE 2

1 BEDROOM APARTMENT TYPE 2 **BUILDING 4** - LEVEL





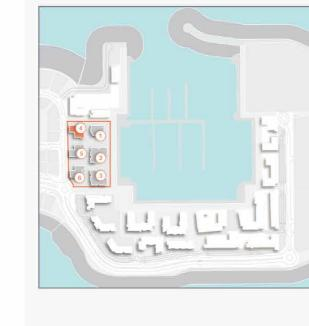




LEVEL 1

1 BEDROOM APARTM BUILDING 4 - LEVEL

APARTMENT TYPE 3



LAUNDRY 12mX L4m	BEDROOM 4.4m X 3.7m
KITCHEN/DINING	LIVING 5.fm X 4.3m
	TERRACE 4.2m X 1.4m

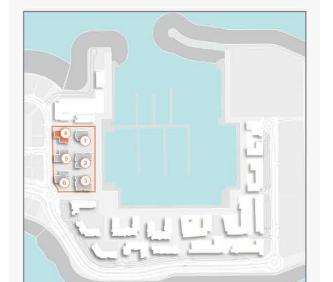
UNIT NO.		JITE REA	BALCONY AREA		TOTAL AREA	
	SQM	SQFT	SQM	SQFT	SQM	SQFT
107	68.97	742.39	7.38	79.44	76.35	821.82

Disclaimer: Plans, details and unit orientation included are indicative only and are subject to change by the developer/seller at its sole discretion without notice and/or liability. All images, including features, finishes, furnishings, view and scale are illustrative only. Final areas, orientation, dimensions, layout and materials may differ from those stated.

#### PORT DE LA MER LA SIRÈNE 2







APARTMENT TYPE 4

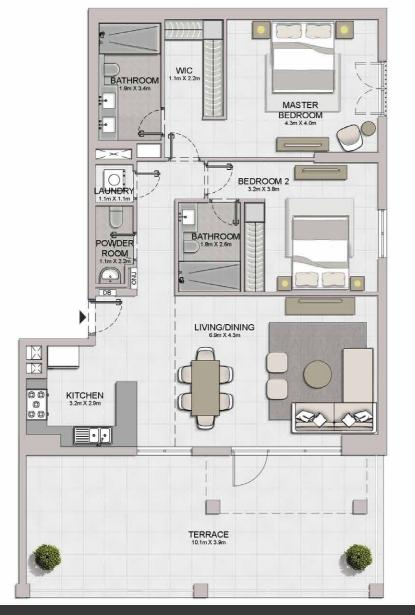
- LEVEL 2, 3, 4, 5, 6

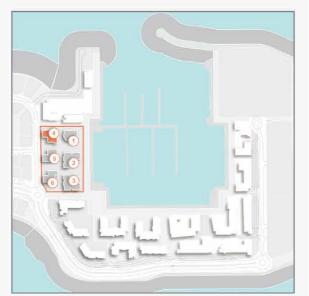
1 BEDROOM

**BUILDING 4** 

UNIT NO.			1	SUITE AREA		BALCONY AREA		TOTAL AREA	
			SQM	SQFT	SQM	SQFT	SQM	SQFT	
206	306	406	58.09	8.09 625.28	4.52	48.65	62.61	673.93	
505	605				4.52				

2 BEDROOM APARTMENT TYPE 1A
BUILDING 4 - LEVEL 1





	UNIT NO.	1 77	JITE REA		CONY REA	TOTAL AREA	
		SQM	SQFT	SQM	SQFT	SQM	SQFT
0.	101	111.24	1197.38	41.46	446.27	152.7	1643.65

1

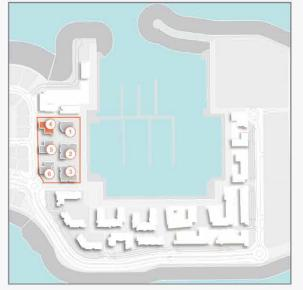


PORT DE LA MER

LA SIRÈNE 2

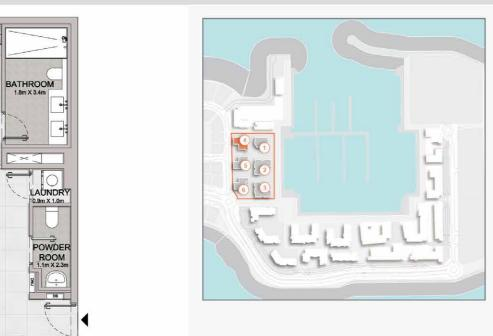






UNIT NO.			3.0	SUITE AREA		CONY REA	TOTAL AREA	
			SQM	SQFT	SQM	SQFT	SQM	SQFT
201	301	401	111.26	1197.59	7.38	79.44	118.64	1277.03

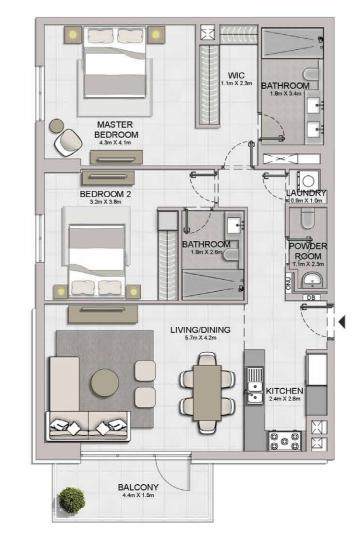
Disclaimer: Plans, details and unit orientation included are indicative only and are subject to change by the developer/seller at its sole discretion without notice and/or liability. All images, including features, finishes, furnishings, view and scale are illustrative only. Final areas, orientation, dimensions, layout and materials may differ from those stated.



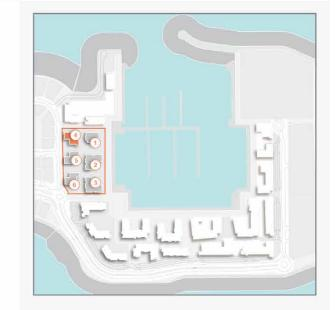
03 07 07 02 01 LEVEL 3
03 04 06 07 02 01
LEVEL 2

PORT DE LA MER

LA SIRÈNE 2







UNIT NO.			SUITE AREA		BALCONY AREA		AREA	
			SQM	SQFT	SQM	SQFT	SQM	SQFT
202	302	402	103.79	1117.19	8.33	89.66	112.12	1206.85



SUITE BALCONY AREA TOTAL SQM SQFT SQM SQFT SQM SQFT 103.79 1117.19 33.77 363.50 137.56 1480.68

Disclaimer: Plans, details and unit orientation included are indicative only and are subject to change by the developer/seller at its sole discretion without notice and/or liability. All images, including features, finishes, furnishings, view and scale are illustrative only. Final areas, orientation, dimensions, layout and materials may differ from those stated.

KITCHEN 2.4m X 2.8m

LIVING/DINING 5.7m X 4.2m

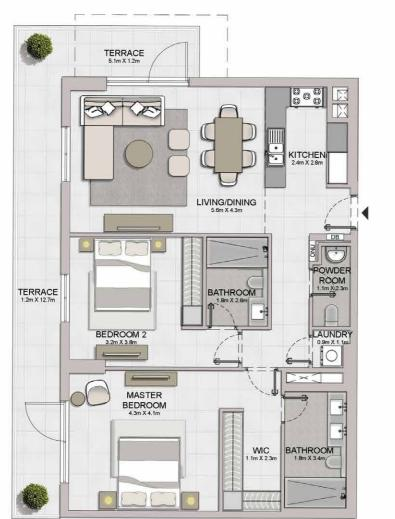
TERRACE 8.2m X 3.8m

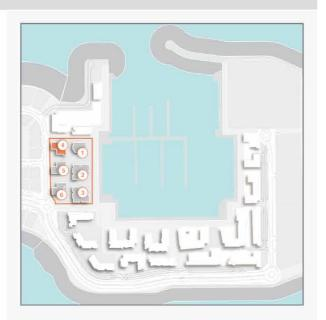
MASTER BEDROOM 4.3m X 4.1m

BEDROOM 2

LEVEL 1

2 BEDROOM APARTMENT TYPE 3A
BUILDING 4 - LEVEL 1





UNIT NO.	100	JITE REA	200	CONY REA	TOTAL AREA	
	SQM	SQFT	SQM	SQFT	SQM	SQFT
103	103.73	1116.54	26.2	282.01	129.93	1398.55

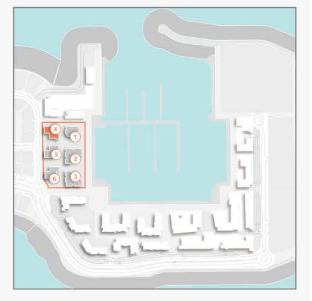
Disclaimer: Plans, details and unit orientation included are indicative only and are subject to change by the developer/seller at its sole discretion without notice and/or liability. All images, including features, finishes, furnishings, view and scale are illustrative only. Final areas, orientation, dimensions, layout and materials may differ from those stated.

#### PORT DE LA MER LA SIRÈNE 2





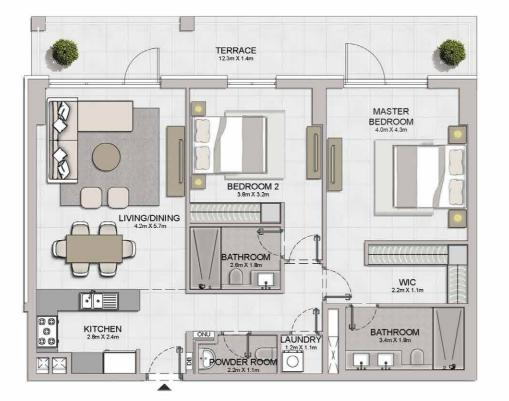


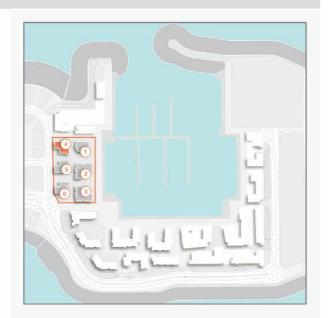


UNIT NO.		SUITE AREA		BALCONY AREA		TOTAL AREA		
			SQM	SQFT	SQM	SQFT	SQM	SQFT
203	303	403	402.07	3.97 1119.12	9.88	106.35	113.85	1225.47
502	602		103.97		9.00			

LEVEL 1

2 BEDROOM APARTMENT TYPE 4A
BUILDING 4 - LEVEL 1






UNIT NO.		SUITE		BALCONY AREA		TOTAL AREA	
	SQM	SQFT	SQM	SQFT	SQM	SQFT	
105	103.92	1118.59	21.68	233.36	125.60	1351.95	

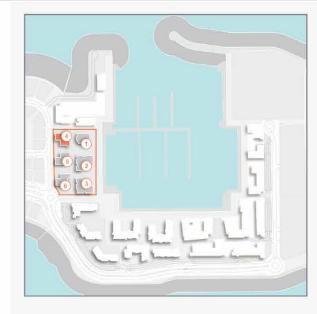
Disclaimer: Plans, details and unit orientation included are indicative only and are subject to change by the developer/seller at its sole discretion without notice and/or liability. All images, including features, finishes, furnishings, view and scale are illustrative only. Final areas, orientation, dimensions, layout and materials may differ from those stated.

#### PORT DE LA MER LA SIRÈNE 2









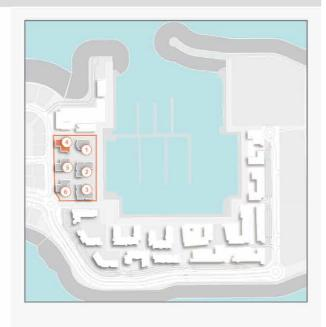
ı	JNIT NO	le:	1 57	JITE REA	BALCON' AREA		1 2	OTAL AREA	
			SQM	SQFT	SQM	SQFT	SQM	SQFT	
205	305	405	104.13	1120.85	7.38	79.44	111.51	1200 28	
504	604		104.13	1120.85	1.38	19.44	111.51	1200.28	

2 BEDROOM BUILDING 4

APARTMENT TYPE 5 - LEVEL 2, 3, 4, 5, 6







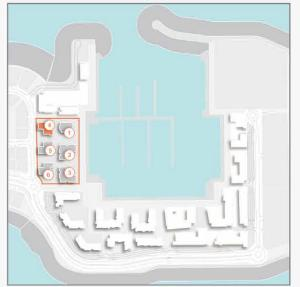
Ţ	JNIT NO	).	SUITE AREA			CONY REA	TOTAL	
			SQM	SQFT	SQM	SQFT	SQM	SQFT
207	307	407	104.43	1124.08	7.38	79.44	111.81	1203.51
	606		104.43	1124.00	1.30	79.44	111.01	1203.51
506		104.37	1123.43	7.38	79.44	111.75	1202.87	

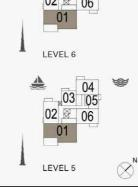
Disclaimer: Plans, details and unit orientation included are indicative only and are subject to change by the developer/seller at its sole discretion without notice and/or liability. All images, including features, finishes, furnishings, view and scale are illustrative only. Final areas, orientation, dimensions, layout and materials may differ from those stated.

#### PORT DE LA MER LA SIRÈNE 2

3 BEDROOM APARTMENT TYPE 1 **BUILDING 4** - LEVEL 5, 6







UNIT NO.	1000	SUITE		BALCONY AREA		TOTAL AREA	
	SQM	SQFT	SQM	SQFT	SQM	SQFT	
501	180.72	1945.25	34.86	375.23	215.58	2320.48	
601	180.59	1943.85	34.86	375.23	215.45	2319.08	

# FLOOR PLANS

**BUILDING 5** 

PORT DE LA MER LA SIRÈNE 2

1 BEDROOM

APARTMENT TYPE 1A

**BUILDING 5** 





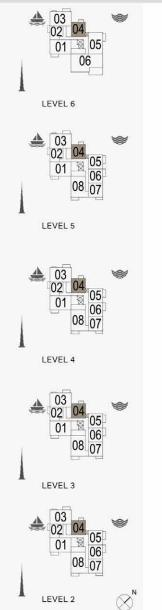




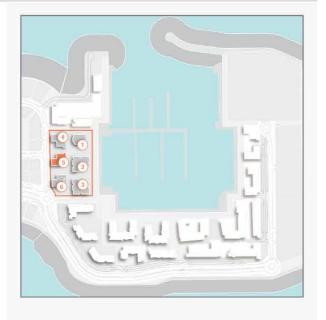
UNIT NO.	72	JITE REA	BALCONY AREA		TOTAL AREA	
	SQM	SQFT	SQM	SQFT	SQM	SQFT
103	67.83	730.12	4.52	48.65	72.35	778.77

and scale are illustrative only. Final areas, orientation, dimensions, layout and materials may differ from those stated.

1 BEDROOM APARTMENT TYPE 1 **BUILDING 5** - LEVEL 2, 3, 4, 5, 6







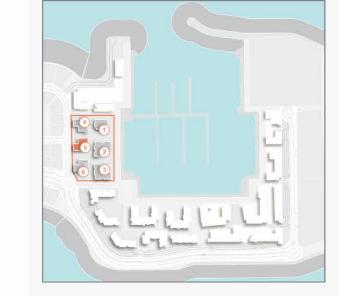
1	JNIT NO	IT NO. SUITE AREA				CONY	TOTAL AREA		
					SQFT	SQM	SQFT	SQM	SQFT
204	304	404	67.83	730.12	4.52	48.65	72.35	778 77	
504	604		07.03	730.12	4.52	40.00	12.50	110.11	

Disclaimer: Plans, details and unit orientation included are indicative only and are subject to change by the developer/seller at its sole discretion without notice and/or liability. All images, including features, finishes, furnishings, view and scale are illustrative only. Final areas, orientation, dimensions, layout and materials may differ from those stated.

#### PORT DE LA MER LA SIRÈNE 2

1 BEDROOM APARTMENT TYPE 2A **BUILDING 5** - LEVEL



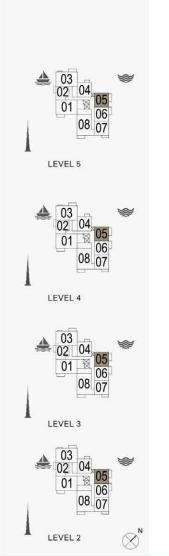




UNIT NO.	1950	JITE REA	2000	CONY REA	TOTAL AREA		
	SQM	SQFT	SQM	SQFT	SQM	SQFT	
104	68.94	742.06	8.42	90.63	77.36	832.70	

1 BEDROOM **BUILDING 5** 

APARTMENT TYPE 2 - LEVEL 2, 3, 4, 5





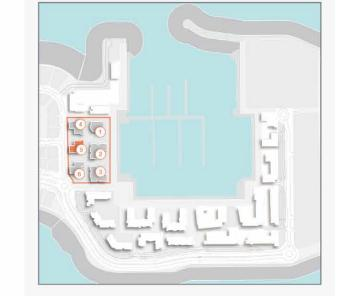


l	JNIT NO	),	SUITE AREA		10000000	CONY REA	1000	TAL REA
		SQM	SQFT	SQM	SQFT	SQM	SQFT	
205	305	405	68 94	742.06	8.42	90.63	77.36	832 70
	505		00.94	142.00	0.42	90.03	11.30	032.70

PORT DE LA MER LA SIRÈNE 2

1 BEDROOM APARTMENT TYPE 3A BUILDING 5 - LEVEL







UNIT NO.	- 1	JITE REA	T-31(47)	CONY REA	3.6	TAL REA
	SQM	SQFT	SQM	SQFT	SQM	SQFT
105	68.9	741.63	8.42	90.63	77.32	832.27


LEVEL 5

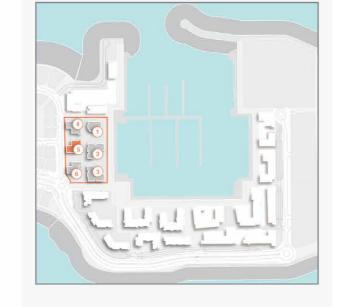
LEVEL 4

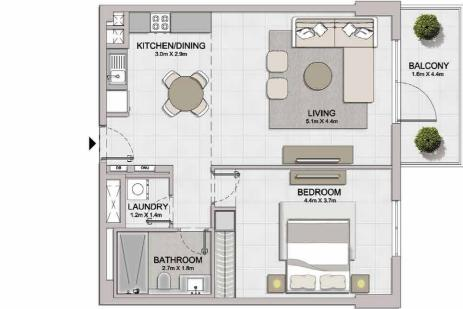
LEVEL 3

LEVEL 2

1 BEDROOM APARTMENT TYPE 3
BUILDING 5 - LEVEL 2, 3, 4, 5







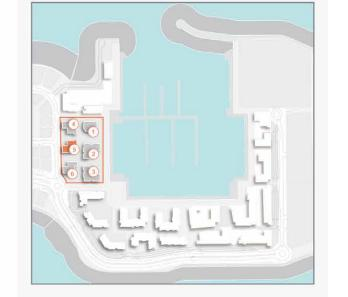
3	JNIT NO	)	SUITE AREA		BALCONY AREA		TOTAL AREA	
		SQM	SQFT	SQM	SQFT	SQM	SQFT	
206	306	406	68.9	741.63	8 42	90.63	77.32	832 27
	506		00.9	741.03	0.42	90.03	11.32	032.21

Disclaimer: Plans, details and unit orientation included are indicative only and are subject to change by the developer/seller at its sole discretion without notice and/or liability. All images, including features, finishes, furnishings, view and scale are illustrative only. Final areas, orientation, dimensions, layout and materials may differ from those stated.

#### PORT DE LA MER LA SIRÈNE 2

1 BEDROOM APARTMENT TYPE 4A
BUILDING 5 - LEVEL 1



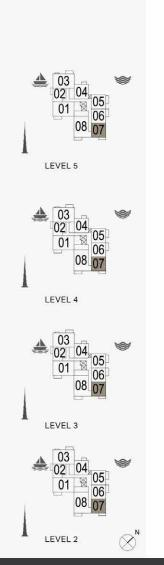




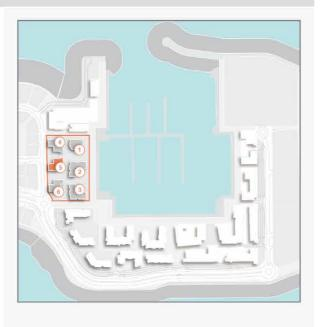
UNIT NO.	SUITE AREA		70.00	CONY REA	TOTAL AREA	
	SQM	SQFT	SQM	SQFT	SQM	SQFT
106	68.82	740.77	6.37	68.57	75.19	809.34

1 BEDROOM **BUILDING 5** - LEVEL 2, 3, 4, 5

APARTMENT TYPE 4





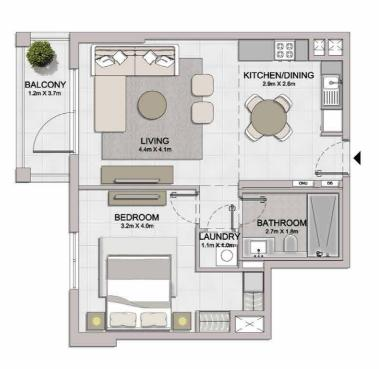


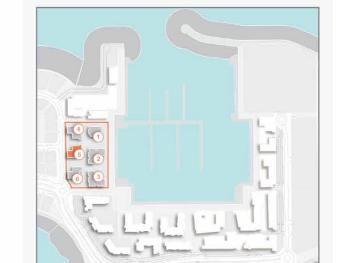
1	JNIT NO	)_	SUITE		BALCONY AREA		TOTAL AREA	
		SQM	SQFT	SQM	SQFT	SQM	SQFT	
207	307	407	00.05	740.47	5.55	50.74	745	004.04
507		68.95	742.17	5.55	59.74	74.5	801.9	

Disclaimer: Plans, details and unit orientation included are indicative only and are subject to change by the developer/seller at its sole discretion without notice and/or liability. All images, including features, finishes, furnishings, view and scale are illustrative only. Final areas, orientation, dimensions, layout and materials may differ from those stated.

#### PORT DE LA MER LA SIRÈNE 2







APARTMENT TYPE 5

- LEVEL 2, 3, 4, 5, 6

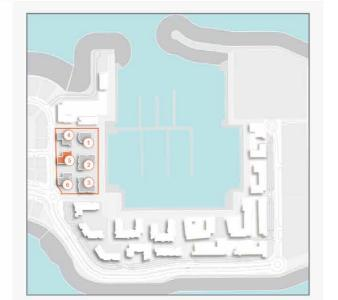
1 BEDROOM

BUILDING 5

1	ON TINL	),	1 177	JITE REA	175.5000	CONY	TOTAL AREA		
			SQM	SQFT	SQM	SQFT	SQM	SQFT	
202	302	402	58.09	625.28	5.55	59 74	63.64	685 02	
502	602		36.09	023.20	3.33	39.14	03.04	003.02	

2 BEDROOM BUILDING 5

APARTMENT TYPE 1
- LEVEL 1



LIVING/DINING 4.3m X,5.7m	2.8m X 1.8m	MASTER BEDROOM 4.0m x 4.3m
	BEDROOM 2 3.8m X 3.2m	

KITCHEN 3.1m X 2.4m 0.9m X 1.1m

BATHROOM

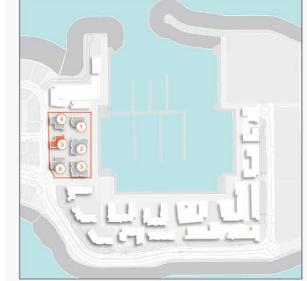
UNIT NO.	1000	JITE REA		CONY	TOTAL AREA	
	SQM	SQFT	SQM	SQFT	SQM	SQFT
101	104.48	1124.61	7.38	79.44	111.86	1204.05

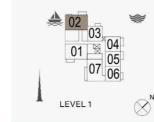
Disclaimer: Plans, details and unit orientation included are indicative only and are subject to change by the developer/seller at its sole discretion without notice and/or liability. All images, including features, finishes, furnishings, view and scale are illustrative only. Final areas, orientation, dimensions, layout and materials may differ from those stated.

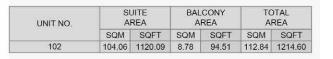
#### PORT DE LA MER LA SIRÈNE 2











2 BEDROOM APARTMENT TYPE 2
BUILDING 5 - LEVEL 2, 3, 4, 5, 6

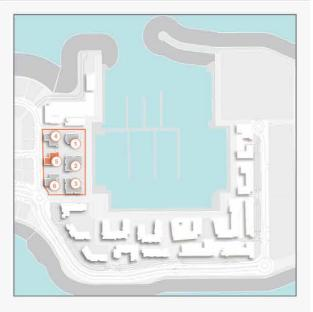


LEVEL 4

LEVEL 3

LEVEL 2

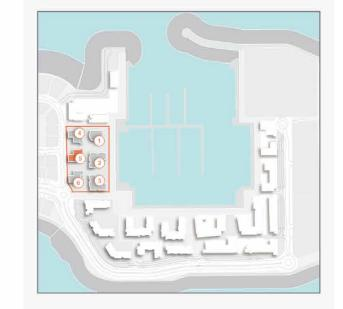





UNIT NO.		1 20	SUITE AREA		CONY	TOTAL AREA		
			SQM	SQFT	SQM	SQFT	SQM	SQFT
203	303	403	404.40	1120.85	8.81	94.83	112.94	1215.68
503	603		104.13	1120.00	0.01			

PORT DE LA MER LA SIRÈNE 2 2 BEDROOM APARTMENT TYPE 3A
BUILDING 5 - LEVEL 1









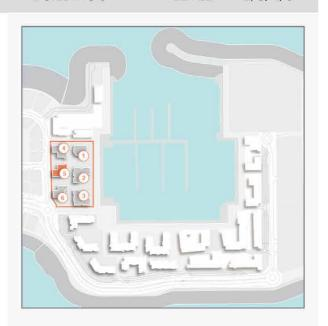
Disclaimer: Plans, details and unit orientation included are indicative only and are subject to change by the developer/seller at its sole discretion without notice and/or liability. All images, including features, finishes, furnishings, view and scale are illustrative only. Final areas, orientation, dimensions, layout and materials may differ from those stated.

LEVEL 2

2 BEDROOM **BUILDING 5** - LEVEL 2, 3, 4, 5

APARTMENT TYPE 3





UNIT NO.		100	SUITE BALCON AREA AREA			TOTAL AREA		
		SQM	SQFT	SQM	SQFT	SQM	SQFT	
208	308	408	444.04	4 4400 40	98.13 7.51	80.84	440.00	4070.07
508		111.31	1198,13	1.51	80.84	110.02	1278.97	

Disclaimer: Plans, details and unit orientation included are indicative only and are subject to change by the developer/seller at its sole discretion without notice and/or liability. All images, including features, finishes, furnishings, view and scale are illustrative only. Final areas, orientation, dimensions, layout and materials may differ from those stated.

#### PORT DE LA MER LA SIRÈNE 2









UNIT NO.			170	JITE REA	BALCONY AREA		TOTAL AREA	
			SQM	SQFT	SQM	SQFT	SQM	SQFT
201	301	401	104.40	1124.61	7 38	79.44	111.86	1204.05
501	601		104.40		1.30			

LEVEL 6

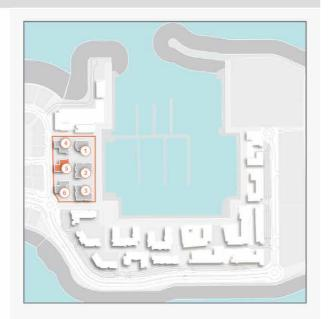
2 BEDROOM BUILDING 5 - LEVEL

APARTMENT TYPE 5



POWDER ROOM 1.1m/X 2.3m

LAUNDRY 0.9 m X 1.1m



UNIT NO.	1 170	SUITE AREA		BALCONY AREA		TOTAL	
	SQM	SQFT	SQM	SQFT	SQM	SQFT	
605	104.11	1120.63	8.42	90.63	112.53	1211.26	

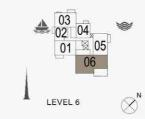
Disclaimer: Plans, details and unit orientation included are indicative only and are subject to change by the developer/seller at its sole discretion without notice and/or liability. All images, including features, finishes, furnishings, view and scale are illustrative only. Final areas, orientation, dimensions, layout and materials may differ from those stated.

#### PORT DE LA MER LA SIRÈNE 2









UNIT NO.	1.77	SUITE AREA		BALCONY AREA		TOTAL AREA	
	SQM	SQFT	SQM	SQFT	SQM	SQFT	
606	180.67	1944.72	35.3	379.97	215.97	2324.68	

# FLOOR PLANS

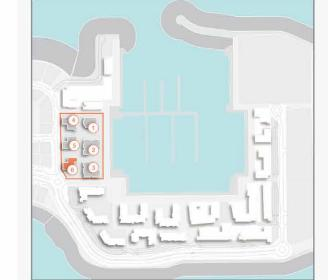
**BUILDING 6** 

PORT DE LA MER LA SIRÈNE 2

1 BEDROOM

APARTMENT TYPE 1

**BUILDING 6** - LEVEL







UNIT NO.	1000	JITE REA	1,425,73	CONY	TOTAL AREA	
	SQM	SQFT	SQM	SQFT	SQM	SQFT
101	68.97	742.39	7.47	80.41	76.44	822.79

and scale are illustrative only. Final areas, orientation, dimensions, layout and materials may differ from those stated.

1 BEDROOM BUILDING 6

APARTMENT TYPE 2
- LEVEL 1

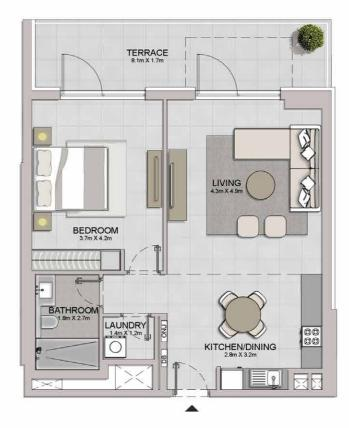


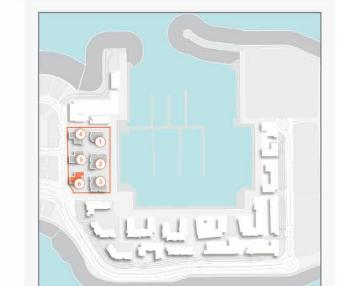
TERRACE 1.3m x 2.7m	KITCHEN/DINING 28m x 2.9m	
	BEDROOM 3.8m x 3.7m  LAUNDRY 1.0m x 1.4m	•
	BATHROOM 2.7m x 1.8m	

UNIT NO.	756	JITE REA	FEX.1315	CONY REA	TOTAL AREA	
	SQM	SQFT	SQM	SQFT	SQM	SQFT
102	62.15	668.98	4.58	49.30	66.73	718.28

Disclaimer: Plans, details and unit orientation included are indicative only and are subject to change by the developer/seller at its sole discretion without notice and/or liability. All images, including features, finishes, furnishings, view and scale are illustrative only. Final areas, orientation, dimensions, layout and materials may differ from those stated.

#### PORT DE LA MER LA SIRÈNE 2






- LEVEL

APARTMENT TYPE 3A


1 BEDROOM

BUILDING 6

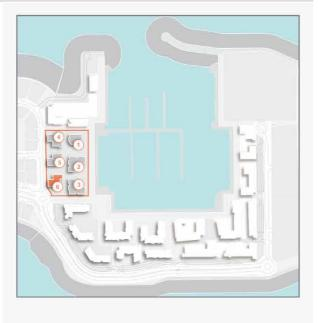




1 BEDROOM APARTMENT TYPE 3
BUILDING 6 - LEVEL 2, 3, 4, 5, 6







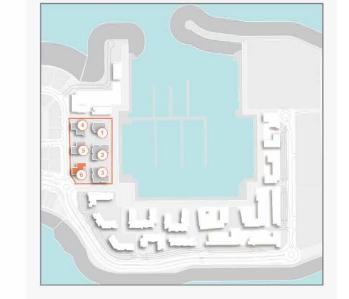
UNIT NO.		1000			OTAL REA			
			SQM	SQFT	SQM	SQFT	SQM	SQFT
204	304	404	07.00	07.00 700.40	4.58	49.30	72 41	779 41
504	604		67.83	730.12	4.56		12.41	119.41

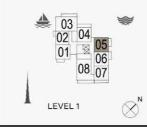
Disclaimer: Plans, details and unit orientation included are indicative only and are subject to change by the developer/seller at its sole discretion without notice and/or liability. All images, including features, finishes, furnishings, view and scale are illustrative only. Final areas, orientation, dimensions, layout and materials may differ from those stated.

#### PORT DE LA MER LA SIRÈNE 2

1 BEDROOM APARTMENT TYPE 4A
BUILDING 6 - LEVEL 1







UNIT NO.	721	JITE REA		CONY REA	TOTAL AREA	
	SQM	SQFT	SQM	SQFT	SQM	SQFT
105	68.94	742.06	8.42	90.63	77.36	832.70

LEVEL 4

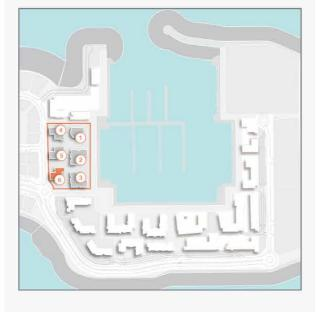
LEVEL 3

LEVEL 2

1 BEDROOM **BUILDING 6** - LEVEL

APARTMENT TYPE 4 2, 3, 4





ONY EA	TOTAL AREA			
SQFT	SQM	SQFT		
90.63	77.36	832.70		

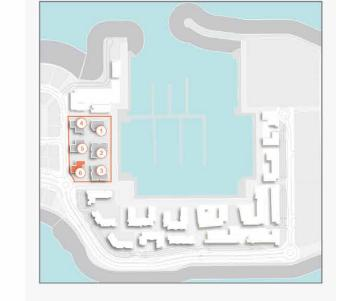
SUITE SQM SQFT SQM 205 305 405 68.94 742.06 8.42

Disclaimer: Plans, details and unit orientation included are indicative only and are subject to change by the developer/seller at its sole discretion without notice and/or liability. All images, including features, finishes, furnishings, view and scale are illustrative only. Final areas, orientation, dimensions, layout and materials may differ from those stated.

#### PORT DE LA MER LA SIRÈNE 2

1 BEDROOM APARTMENT TYPE 5A **BUILDING 6** - LEVEL







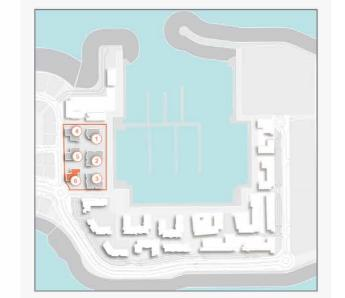
UNIT NO.	100	JITE REA	1/10/20/2007	CONY REA	TOTAL AREA		
	SQM	SQFT	SQM	SQFT	SQM	SQFT	
106	68.9	741.63	8.42	90.63	77.32	832.27	

1 BEDROOM

APARTMENT TYPE 5



2, 3, 4



03 02 04 05 01 06 08 07	
03 02 04 05 06 08 07 LEVEL 3	
03 02 04 05 01 06 08 07 LEVEL 2	

UNIT NO.			SUITE AREA		BALCONY AREA		TOTAL AREA	
			SQM	SQFT	SQM	SQFT	SQM	SQFT
206	306	406	68.9	741.63	8.42	90.63	77.32	832.27

Disclaimer: Plans, details and unit orientation included are indicative only and are subject to change by the developer/seller at its sole discretion without notice and/or liability. All images, including features, finishes, furnishings, view and scale are illustrative only. Final areas, orientation, dimensions, layout and materials may differ from those stated.

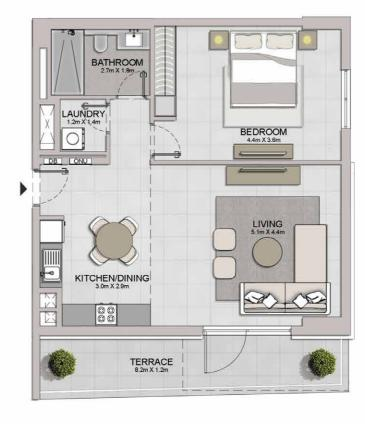
BEDROOM

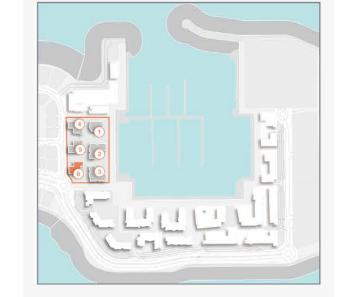
BALCONY 1.6m X 4.4m

KITCHEN/DINING 3.0m X 2.9m

#### PORT DE LA MER LA SIRÈNE 2









UNIT NO.	17.0	JITE REA	5200	CONY REA	TOTAL AREA		
	SQM	SQFT	SQM	SQFT	SQM	SQFT	
107	68.95	742.17	13.3	143.16	82.25	885.33	

LEVEL 4

LEVEL 3

LEVEL 2

1 BEDROOM APARTMI BUILDING 6 - LEVEL

APARTMENT TYPE 6
LEVEL 2, 3, 4



BATHROOM

KITCHEN/DINING 3.0m X 2.9m

LAUNDRY 1.2m X 1.4m



UNIT NO.		277	SUITE AREA		BALCONY AREA		TOTAL AREA	
			SQM	SQFT	SQM	SQFT	SQM	SQFT
207	307	407	68.95	742.17	6.84	73.63	75.79	815.80

Disclaimer: Plans, details and unit orientation included are indicative only and are subject to change by the developer/seller at its sole discretion without notice and/or liability. All images, including features, finishes, furnishings, view and scale are illustrative only. Final areas, orientation, dimensions, layout and materials may differ from those stated.

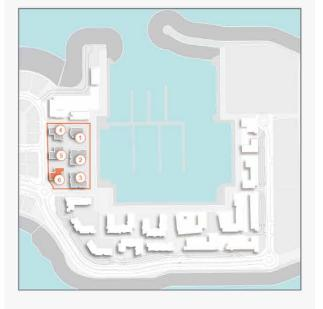
BALCONY 4.2m X 1.3m

#### PORT DE LA MER LA SIRÈNE 2



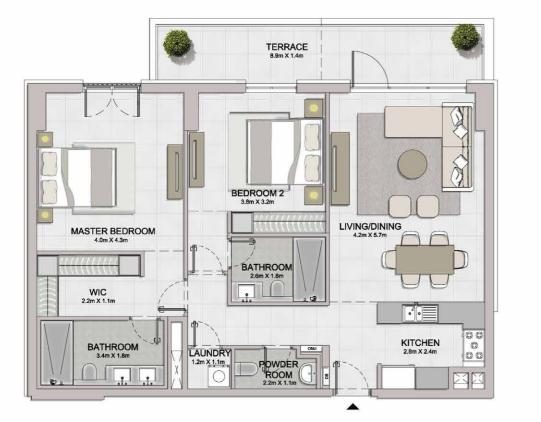


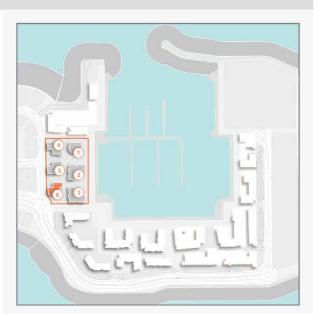




į	JNIT NO	i.	1753	JITE REA	BALCONY AREA		TOTAL AREA	
			SQM	SQFT	SQM	SQFT	SQM	SQFT
202	302	402	50.00	58.09 625.28	4.58	49.30	62.67	674.57
502	602		56.09	020.20	4.08	49.30		

2 BEDROOM APARTMENT TYPE 1A
BUILDING 6 - LEVEL 1



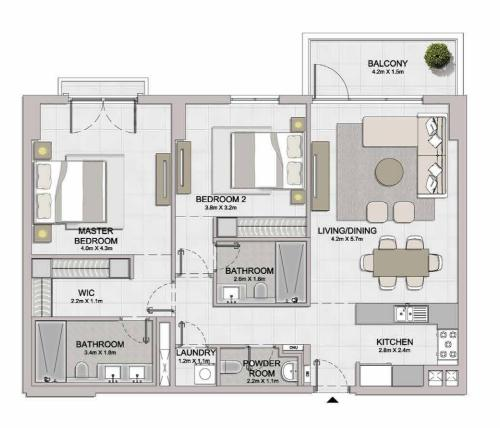


UNIT NO.	1	JITE REA	BALCONY AREA		TOTAL AREA	
	SQM	SQFT	SQM	SQFT	SQM	SQFT
103	104.06	1120.09	15.51	166.95	119.57	1287.04

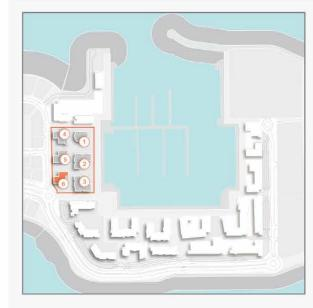
Disclaimer: Plans, details and unit orientation included are indicative only and are subject to change by the developer/seller at its sole discretion without notice and/or liability. All images, including features, finishes, furnishings, view and scale are illustrative only. Final areas, orientation, dimensions, layout and materials may differ from those stated.

#### PORT DE LA MER LA SIRÈNE 2



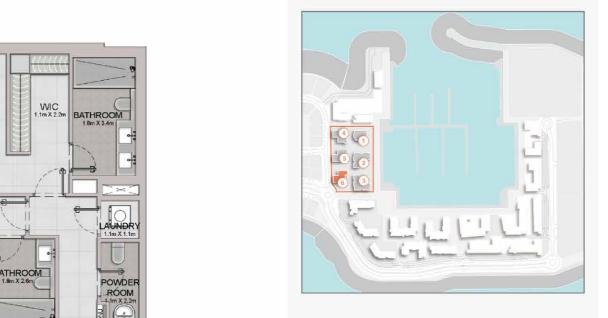






UNIT NO.		1 50	JITE REA		CONY REA	1,000	TAL REA	
			SQM	SQFT	SQM	SQFT	SQM	SQFT
203	303	403	104.14	1120.95	9.76	105.06	113.90	1226.01
	503		104.13	1120.85	9.76	105.06	113.89	1225.90
	603		104.13	1120.85	9.77	105.16	113.90	1226.01

2 BEDROOM APARTMENT TYPE 2A
BUILDING 6 - LEVEL 1



03 02 04 01 08 06 08	TE 9.6
LEVEL 1	

MASTER BEDROOM 4.3m x 4.0m

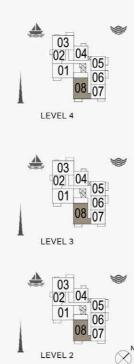
BEDROOM 2

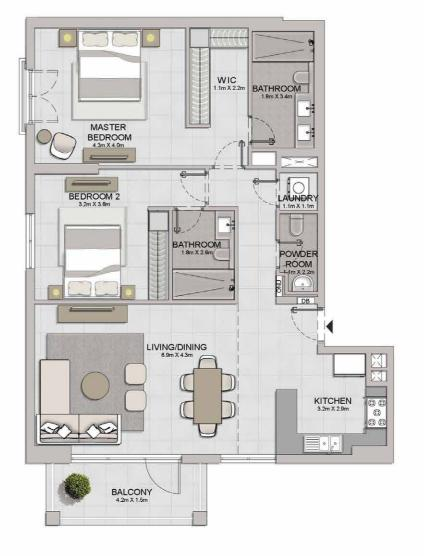
UNIT NO.	1 25	JITE REA	928000	CONY	TOTAL AREA	
	SQM	SQFT	SQM	SQFT	SQM	SQFT
108	111.31	1198.13	17.02	183.20	128.33	1381.33

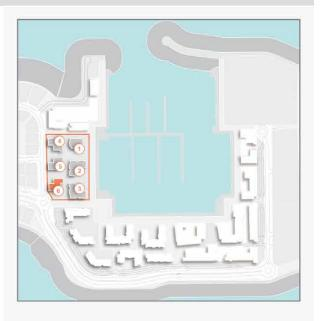
PORT DE LA MER LA SIRÈNE 2







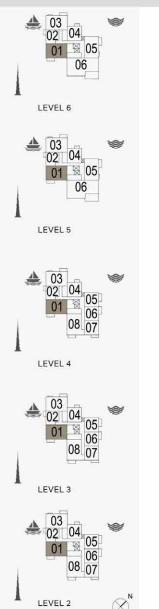




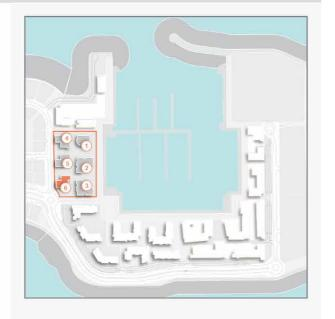
UNIT NO.		SUITE AREA		BALCONY AREA		TOTAL AREA		
			SQM	SQFT	SQM	SQFT	SQM	SQFT
208	308	408	111.31	1198.13	7.38	79.44	118.69	1277.57

Disclaimer: Plans, details and unit orientation included are indicative only and are subject to change by the developer/seller at its sole discretion without notice and/or liability. All images, including features, finishes, furnishings, view and scale are illustrative only. Final areas, orientation, dimensions, layout and materials may differ from those stated.

KITCHEN 3.2m X 2.9m



2 BEDROOM APARTMENT TYPE 3 BUILDING 6 - LEVEL 2, 3, 4, 5, 6



UNIT NO.			SUITE AREA		BALCONY AREA		TOTAL AREA	
			SQM	SQFT	SQM	SQFT	SQM	SQFT
201	301	401	104.48	1124.61	7.38	79.44	111.86	1204.05
501	601							

Disclaimer: Plans, details and unit orientation included are indicative only and are subject to change by the developer/seller at its sole discretion without notice and/or liability. All images, including features, finishes, furnishings, view and scale are illustrative only. Final areas, orientation, dimensions, layout and materials may differ from those stated.

LAUNDRY

BATHROOM

BEDROOM 2 3.8m x 3.2m

BATHROOM

2.2m X 1.1m

BEDROOM 4.0m X 4.3m

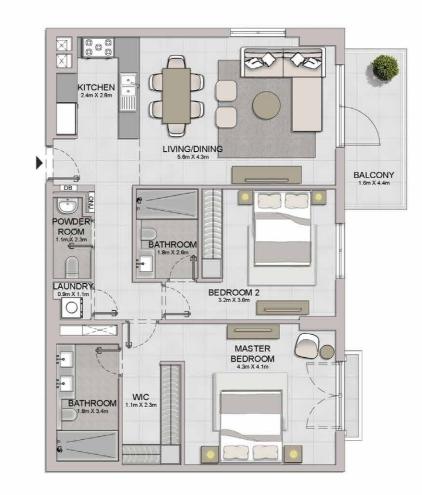
KITCHEN 3.0m X 2.4m

LIVING/DINING 4.3m × 5.7m

BALCONY

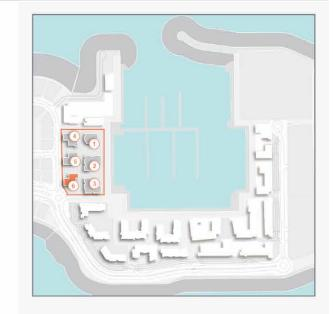
#### PORT DE LA MER LA SIRÈNE 2

LEVEL 5





5,6



UNIT NO.	SUITE AREA		BALCONY AREA		TOTAL AREA	
	SQM	SQFT	SQM	SQFT	SQM	SQFT
505	104.19	1121.49	9.80	105.49	113.99	1226.98
605	104.13	1120.85	9.85	106.02	113.98	1226.87

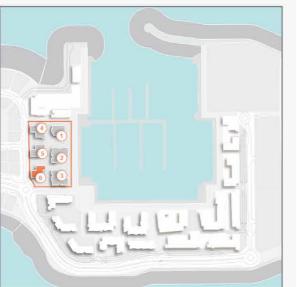
BEDROOM 2 4.0m × 4.0m

3 BEDROOM

APARTMENT TYPE 1

BUILDING 6 - LEVEL





03 02 04 01 05 06
LEVEL 6
03 04 05 05
LEVEL 5

UNIT NO.	10.555	JITE REA	BALCONY AREA		TOTAL AREA	
	SQM	SQFT	SQM	SQFT	SQM	SQFT
506	180.51	1942.99	34.98	376.52	215.49	2319.52
606	180.44	1942.24	34.97	376.41	215.41	2318.65



+971 4 248 3400 | +971 55 162 3236

For More Info..

www.tanamiproperties.com/Projects/La-Sirene-2





ADDRESS Office 3405, Marina Plaza, Al Marsa Street, Dubai Marina, UAE

