

CENRAL PARK

REIMAGINE THE URBAN JUNGLE



REIMAGINE THE URBAN JUNGLE

Big city living is by definition a fast-paced lifestyle set amongst high rises and bright lights. It is almost a blessing when you get to take refuge in a green space, away from the concrete surroundings. But what if we could blur the lines between urban and nature? Central Park at City Walk brings both of these worlds together. Premium homes and lush green landscapes set in the heart of Dubai create a true park lifestyle community that will make you reimagine what the urban jungle is.





MERAAS

Meraas has illustrated its position as a leading master developer by creating and consistently delivering residential developments that strengthen Dubai's position as a global real estate investment destination of choice. Meraas has built a powerful legacy of developing creative spaces and establishing recognisable landmarks, leading to enriching lifestyle experiences for its residents.



Its cutting-edge portfolio comprises of leading developments across waterfront, urban, and suburban locations in Dubai, such as City Walk Residences, Bluewaters Residences, Nikki Beach Residences, BVLGARI Residences and Port de La Mer, to name but a few. Meraas is synonymous with sophistication and innovation and offers best in class residential developments that appeal to a discerning, global customer.

CITY WALK

City Walk is a creative lifestyle space to live, work and play in the heart of Dubai. Conceptualised by world-renowned designers, this high-end destination includes international retail offerings, upscale gourmet restaurants, world-class residences, and luxurious hotels, combining Dubai's love of out-of-the-box thinking with contemporary convenience. Built around movement, sharing, and community, the modern urban mix and easy connectivity make it one of the most prominent and recognisable neighbourhoods in Dubai.







CONNECTIVITY

Connected to well-established road networks and highways, while being ideally located between Al Wasl Road and Sheikh Zayed Road, Central Park at City Walk is ideally placed for quick and convenient access to major landmarks in Dubai.

MINUTE FROM

CITY WALK MALL

MINUTES TO **BURJ AL ARAB**

MINUTES TO

THE PALM JUMEIRAH

MINUTES FROM COCA-COLA ARENA

MINUTES TO DUBAI INT. AIRPORT

MINUTES TO DUBAI MARINA

MINUTES TO JUMEIRAH BEACH

MINUTES TO LA MER BEACH

MINUTES TO AL MAKTOUM INT. AIRPORT



Imagine waking up in the heart of the city but opening your curtains and seeing nothing but lush greenery, with a backdrop of the magnificent Dubai skyline. Imagine stepping outside and being able to take part in countless activities all within your own private park. Imagine all of this being surrounded by some of the city's finest restaurants, world-class hotels, massive shopping centres and amazing leisure and entertainment outlets. You don't have to imagine anymore — live re-energised by nature in Central Park at City Walk.



AMENITIES

Central Park at City Walk features such a wide range of facilities and amenities that they cannot all be found in any community in the city. There is something for all age groups to enjoy.



Pools and water play areas | Kids play area | Running track | Dog park | Multi-use games and sports lawns | Tennis and squash courts | Half-court basketball | Skateable landscape | Games tables | Outdoor gym and fitness station | Spa and sauna Yoga and meditation areas | Dining outlets and retail stores | Function rooms | Nursery | Events area Picnic pavilions | Outdoor barbeque areas

FERN

Set in a prime location, residents of Fern will have phenomenal views of Central Park. The signature contemporary architectural style, along with lush surroundings, will make this a truly unique home within Dubai. Fern consists of 1, 2, 3 and 4-bedroom apartments as well as 2 exclusive penthouses.



STATE-OF-THE-ART FITNESS CENTRE



TO KEEP HEALTHY AND IN GOOD SHAPE





EXPANSIVE INFINITY POOL OFFERING



AWE-INSPIRING SEA VIEWS


EVERYTHING YOU NEED



JUST AROUND THE CORNER



MASTER PLAN



FERN FLOOR PLANS

APARTMENT TYPE A.1, A.2, A.3, A.4, A.5, A.6





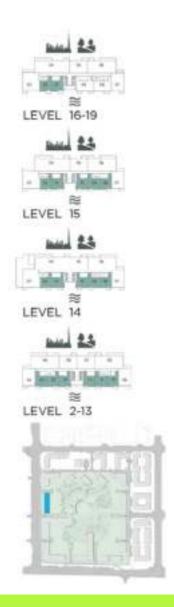
UNIT NO.	SUITE A	SUITE AREA		NY AREA	TOTAL AREA	
	SGM	SQFT	SQM	SQFT	SOM	SQFT
101	66.71	78.60	24.56	262.21	90.47	975.81
10/2	66.52	796.02	24.42	262.85	190,94	978.87
103M	66.51	716.91	24.62	265.01	9133	980.92
109	66.36	714.29	24.62	265.01	90.06	979.10
DOM:	66.61	796.99	24.42	262.85	91.03	979.84
me	66.49	715,69	24.36	262.29	90.85	977.90

UNITS DENOTED AS "HE ARE MIRRORED IN REALITY FROM WHAT IS SHOWN ON THE PLAN



APARTMENT TYPE A.7, A.8, A.9, A.10, A.11, A.12







PRIT N	0.		SUITE A	REA	BALCO	NY AREA	TOTAL	AREA.
130.02	*		SQM	SQFT	SQH	SGFT	SOH	SQFT
02	302	402						
903	602	302					72.77	293.29
100	902	1005	0000	795.02	0.00	67.27		
102	1202	1102	66.57	7 80 544	0.25	47.47		
402	1102	1602						
202	1602	1902	1/4					
10/2MS	30394	40.0M						
(0.0H)	603M	70314	000	26.00	6.00	83.93	20.30	201710
MEGI	903M	1003M	68.51	755.90	6.25	67.27	72.76	793.78
MEGI	\$20.9M	BOSH:						
100	30¢ :	401				6 6		
101	601	3/01	1					
100	901	-YOUT-	10				20.00	220.00
10/1	1201	1301	60.11	751.61	18-25	67.27	72.36	778.88
401	1501	36/015	1					
701	1001	1901	23					
nzm:	31296	-11214					77	
IZM:	61294	71291	Maria.	78.70	625	Parties.		782.9 <i>f</i>
11294	9/QM	101294	66.49			67.27	72.74	
1091	121294	1312M	100000					
410M	151014	Sec.	1					
MM:	3004	41941						
TP4	6794	7795	Bereit		0.000			
IIM.	gove-	10194	66.61	716.98	6.25	6727	72.86	764.26
IIIM.	1219/4	TIME		- 10	200	165	-0.0	
40884	1509#1		11					
408	1508		66.28	713.44	6.25	67.27	72.51	780.7
10	310	410		Average V			diam'r.	
110	630	710	80.35	714.30	6.25	67.27	72.61	281.57
100	930	3010	1000	500	1000	2000	100	201.00
00	1210	H/O						

UNITS DENOTED AS "HE ARE MIRRORED IN REALITY FROM WHAT IS SHOWN ON THE PLAN





APARTMENT TYPE A.1, A.2





UNIT NO	SUCTE A	SUITE AREA		BALCONY AREA		TOTAL ARKA	
	SQN	SQFT	SQM	SQFT	SQM	5QFT	
106 107	109.35	1177.03	5107	558.40	387.32	1.736.47	

UNITS DENOTED AS "M" ARE MIRRORED IN REALITY FROM WHAT IS SHOWN ON THE PLAN



LEVEL 16-19

LEVEL 15

LEVEL 14

LEVEL 2-13

APARTMENT TYPE A.3, A.4







UNITE	00		SUITE ATTEA		BALCONY AREA		TOTAL WIEA	
		SIGN	SQET	SQM	SQET	SQM	SQFT	
20±	306	406						
50t	800	706				1		
804	906	1004				1		
004	1206	1206		077.03		l		1,264.76
207	300	407			8.15	87.73	117.50	
507	1007	707	109.35	PREVIOUS				
807	807	3002						
THO /	1207	1807						
1405	1505	1605						
1705	18.03	THOS						

UNITS DENOTED AS "M" ARE MIRRORED IN REALITY FROM WHAT IS SHOWN ON THE PLAN



|III| MERAAS





APARTMENT TYPE B1





BALCONY 655 X 3 00M

UNIT NO.	SUITE A	OZJAB	NY AREA	TOTAL AREA		
	SQM	SQFT	SQM	SQFT	SQH	SQFT
104	10288	1,110.06	1238	384.75	124.84	1.543.77

UNITS DENOTED AS "M" ARE MIRRORED IN REALITY FROM WHAT IS SHOWN ON THE PLAN.

2 BEDROOM

APARTMENT TYPE

B.2, B.3













BALCONV BIS K 1804

UNITN	0		SUCE	WEA	BALCO	NY NIEL	TOTAL AREA	
		SQM SQFT		SQM SQFT		SQM SQFT		
204	304	404						
504	604	704						1,352,81
BD#	804	1004						
1104	1004	1304					125.68	
209M	30984	409M	107.55	1357.66	100.00	195.15		
503M	605M	7DQM	(VX-04)	D97.66	10.12			
00994	DOSM	100011						
TIO9M	120914	1309H						
MD7M	7507M	1607M						
1707H	100794	190714						

UNITS DENOTED AS "M" ARE MIRRORED IN REALITY FROM WHAT IS SHOWN ON THE PLAN





APARTMENT TYPE C1





UNIT NO.	SUITE AREA		BALCONY AREA		TOTAL AREA	
	SQM SQFT		SQM SQFT		SQM SQFT	
1609 1709 1809	301.02	1000 12	e on	96.77	00.00	U93.29
909		1,096,52	0.00	20,77	10.86 193.2	

UNITS DENOTED AS "M" ARE MIRRORED IN REALITY FROM WHAT IS SHOWN ON THE PLAN.







CLOSET BOX 2 MA	BATH TO THE STREET		KITCHEN ATDITUDE
MASTIR BEDROOM	CORREDOR SACKION MILIMI MICRADOR MICRADOR	The second second	
	Stanon .		A BALCONY ASA E 130H
			A94 E 130

UNIT NO.	SUITE AREA		BALCONY AREA		TOTAL AREA	
	5QH	SQFT	SQM	sart	SQH	50/1
1608 1708 1908	DAM.	1,052.82	4.00	99.97	STATE OF	Charles No.
THORE	97,01	105282	0.74	72.55	104,58	1,121,10

UNITS DENOTED AS "M" ARE MIRRORED IN REALITY FROM WHAT IS SHOWN ON THE PLAN.





LEVEL 16-19

3 BEDROOM APARTMENT TYPE A.1, A.2





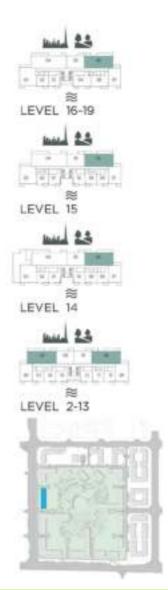


UNIT NO	SUITE AREA		BALCONY AREA		TOTAL AREA	
	SQH	SQFT	SQM	SQFT	SQM	SGFT
106	176.14	1,095.96	84.28	907.18	250.42	2.803.14
106M	175.39	1,867,86	84.28	907.18	259.67	2,795.06

UNITS DENOTED AS "M" ARE MIRRORED IN REALITY FROM WHAT IS SHOWN ON THE PLAN









UNITED	0		SUDE /	SUITE AREA		BALCONY AREA		AREA.
			SQN	SQFT	SOM	SQFT	SQM	SQFT
205	305	405						
505	605	700	179:14	1895.96	13.46	360.16	209.60	2,258.12
805	905	1005	tra.re	(002.04)	35/49	200.18	400.00	2230.52
nos-	\$205	1106						
DOSM	30891	408M						
MEQU	MBQB	700M						
908	BOSM	1009H	175.29	1,567.86	55.35	338.96	208.74	2.246.06
HOSH.	1208M	1368M						
1406M	1506M	1706M	Ī					
1606H	Magel	TROOM	175.29	1,657,66	11.48	350.16	208.85	2.248.04

UNITS DENOTED AS "M" ARE MIRRORED IN REALITY FROM WHAT IS SHOWN ON THE PLAN





3 BEDROOM APARTMENT TYPE B1



3 BEDROOM APARTMENT TYPE B2

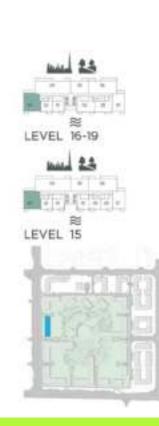




TOTAL A

UNIT NO.	SUITE AREA		BALCONY AREA		TOTAL AREA	
	SQM	SQFT	SGM	SQFT	SQM	SQFT
1401	145.88	1570.24	140.51	1,512,44	286.39	108268

UNITS DENOTED AS "M" ARE MIRRORED IN REALITY FROM WHAT IS SHOWN ON THE PLAN





UNIT NO.	SUITE AREA		BALCONY AREA		TOTAL AREA	
	SOM	SOFT	SOM	SQFT	SOM	SQFT
1503 1603 1703	445.00	LEM R	-ames	24220	200 65	1011.70
INDS WOS	145,00	1,070,35	22.00	243.91	M6.00	1,014.20

UNITS DENOTED AS "M" ARE MIRRORED IN REALITY FROM WHAT IS SHOWN ON THE PLAN





4 BEDROOM APARTMENT TYPE A1



4 BEDROOM APARTMENT TYPE A2





UNIT NO.	SUITE	SUITE AREA		BALCONY AREA		TOTAL AREA	
	SQM	SQFT	SQM	5QFT	SQH	SQFT	

UNITS DENOTED AS "M" ARE MIRRORED IN REALITY FROM WHAT IS SHOWN ON THE PLAN.





UNIT NO.	SUITE AREA		BALCONY AREA		TOTAL AREA	
	SQM	SQFT.	SQM	SQFT	5QM	SQFT.
1504 3604 1704	700.00	2 225 34	Sec.	TERROR	707.70	2.70. 11
1504 9904	Samo's	4,346.76	30.28	368.99	404.40	SCALE Y.

UNITS DENOTED AS "M" ARE MIRRORED IN REALITY FROM WHAT IS SHOWN ON THE PLAN





PENTHOUSE

APARTMENT TYPE A1- LOWER LEVEL



PENTHOUSE APARTMENT TYPE A1- UPPER LEVEL









UNIT NO. SUITE AREA BALCONY AREA TOTAL AREA SQLT 2001 S08.08 6.437.66 235.01 2.508.00 8.945.78

UNITS DENOTED AS "M" ARE MIRRORED IN REALITY FROM WHAT IS SHOWN ON THE PLAN





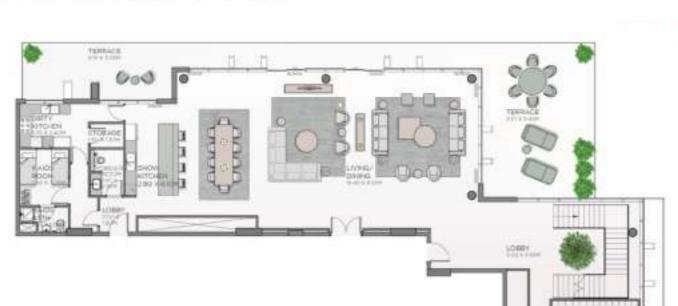
UNITS DENOTED AS "M" ARE MIRRORED IN REALITY FROM WHAT IS SHOWN ON THE PLAN

PENTHOUSE

APARTMENT TYPE A2- LOWER LEVEL









	COST COST COST COST COST COST COST COST	0
UNIT NO	SUITE AREA	BALCONY AREA
	COM COCI	COM SCOOL

UNITS DENOTED AS "M" ARE MIRRORED IN REALITY FROM WHAT IS SHOWN ON THE PLAN

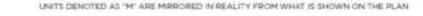
PENTHOUSE

APARTMENT TYPE A2- UPPER LEVEL





IT NO	SUITE AREA		BALCONY AREA		TOTAL ARKA	
	SQN	SQFT	SQM	SQF1	SQM	SQFT
92	196.66	5,422.39	341.61	1,546.24	740.3	7.968











CONTACT US

Mobile: +971 52 554 9435

Email: info@propjunction.org

www.propjunction.ae/projects/fern-central-park

ADDRESS

B301, Metha plaza Building,

Oud Metha, Dubai